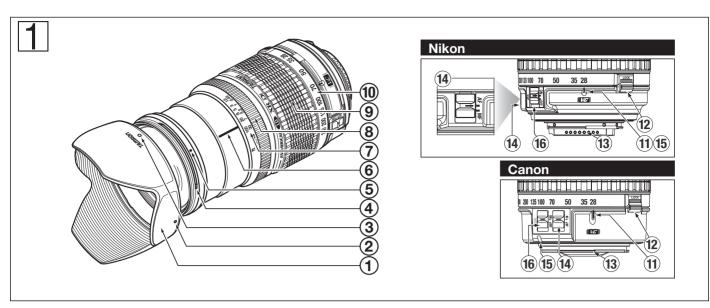
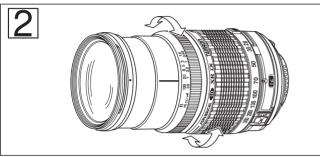
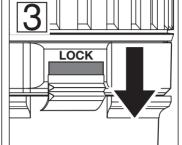

TLM-EFDSINPC-A20-U-1010 AMRON

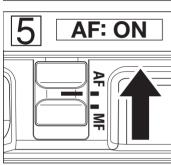
● AF28-300mm F/3.5-6.3 XR Di VC LD Aspherical [IF] Macro (Model A20)

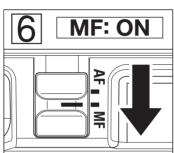


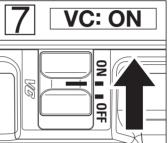


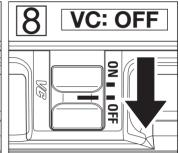


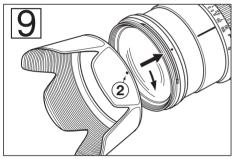


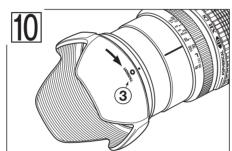


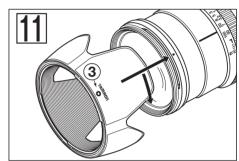












ϵ

- * The C€ Marking is a directive conformity mark of the European Community (EC).
 * Das C€-Zeichen entspricht der EC Norm.
 * La marquage C€ est un marquage de conformité à la directive CEE (CE).
- * La marca C€ es marca de conformidad segun directiva de la Comunidad Europea (CE).
 * Il marchio C€ attesta la conformita alla directtiva della Comunità Europea (CEE).
- * **C€** CE 标志表示符合欧州共同体(EC)指标

The EEC Conformity Report applies to the Council Directive 98/336/EEC, 92/31/EEC, 93/68/EEC and is used by Tamron Co., Ltd., manufacturer of this product.

50mm 100mm 135mm 2200mm	Use Distance 0.49m 1 m 2 m 3 m 7 m 30m 0.49m 1 m 2 m 3 m 7 m 30m 0.49m 1 m 2 m 3 m 7 m 30m 0.49m 1 m 2 m 3 m 7 m 30m 0.49m 1 m 2 m 3 m 7 m 3 m 7 m 3 m 7 m 3 m 7 m 3 m 7 m 3 m 7 m 3 m 7 m 3 m 3 m 7 m 3 m 3 m 7 m 3 m 3 m 7 m 3 m 3 m 7 m 3 m 3 m 7 m 3 m 3 m 3 m 3 m 3 m 3 m 3 m 3 m 3 m 3	F/3.8 0.47 · 0.51 0.90 · 1.13 1.60 · 2.69 2.16 · 5.01 3.60 · 290.80 5.83 · ∞ 7.08 · ∞ 7.08 · ∞ F/3.9 0.48 · 0.51 0.92 · 1.09 1.69 · 2.47 2.33 · 4.25 4.12 · 2.455 7.38 · ∞ 9.55 · ∞	F/4 0.47 - 0.51 0.89 - 1.15 1.57 - 2.80 2.10 - 5.42 3.42 - \ointsize 6.40 - \ointsize F/4 0.48 - 0.51 0.92 - 1.10 1.68 - 2.49 2.31 - 4.31 4.06 - 26.98 7.19 - \ointsize F/4.4 0.48 - 0.50 0.96 - 1.05 1.81 - 2.24 2.58 - 3.59 5.02 - 11.66 11.00 - \ointsize F/5 0.48 - 0.50 0.97 - 1.166	F/5.6 0.46 · 0.53 0.85 · 1.22 1.44 · 3.35 1.88 · 8.08 2.85 · 0.08 4.05 · 0.00	F/8 0.45 - 0.54 0.81 - 1.35 1.30 - 4.79 1.62 - 32.60 2.29 - ∞ 3.28 - ∞ F/8 0.46 - 0.53 0.86 - 1.21 1.45 - 3.31 1.89 - 7.83 2.88 - ∞ 4.71 - ∞ F/8 0.48 - 0.51 0.92 - 1.10 0.92 - 1.10 0.92 - 1.10 0.92 - 1.00 0.92 - 1.00 0.92 - 1.00 0.92 - 1.00 0.94 - 0.56 0.95 - 0.95 0.96 - 0.95 0.97 - 0.95 0.98 - 0.95 0.99 - 0.95	F/11 0.44 · 0.57 0.75 · 1.56 1.15 · 10.63 1.40 · ∞ 1.84 · ∞ 2.26 · ∞ 2.42 · ∞ 2.42 · ∞ F/11 0.45 · 0.51 1.32 1.32 · 4.44 1.67 · 20.78 2.38 · ∞ 3.47 · ∞ 3.4	F/16 0.42 - 0.61 0.68 - 2.15 0.97 - ∞ 1.14 - ∞ 1.41 - ∞ 1.62 - ∞ 1.70 - ∞ F/16 0.44 - 0.57 0.75 - 1.57 1.15 - 10.62 1.40 - ∞ 1.85 - ∞ 2.42 - ∞ 2.42 - ∞ F/16 0.46 - 0.53 0.86 - 1.21 1.46 - 3.28 1.90 - 7.63 2.91 - ∞ 4.20 - ∞ 4.80 - ∞ 4.80 - ∞	F/22 0.40 · 0.68 0.61 · 4.08 0.83 · ∞ 0.94 · ∞ 1.10 · ∞ 1.27 · ∞ 1.27 · ∞ 1.27 · ∞ 1.27 · ∞ 1.27 · ∞ 1.27 · ∞ 1.27 · ∞ 1.37 · ∞ 1.71 · ∞	F/32 0.37 - 0.85 0.53 - ∞ 0.67 - ∞ 0.67 - ∞ 0.83 - ∞ 0.91 - ∞ 0.91 - ∞ 0.91 - ∞ 0.91 - ∞ 0.91 - ∞ 1.10 - ∞ 1.10 - ∞ 1.27 - ∞ 1.10 - ∞ 1.27 - ∞ 1.16 - 10.00 1.41 - ∞ 1.87 - ∞ 1.87 - ∞ 1.87 - ∞ 2.30 - ∞
00mm	2m 3m 7m 30m ∞ 0.49m 1m 2m 2m 3m 7m 30m ∞ 0.49m 1m 2m 3m 7m 30m 0.49m 1m 2m 2m 2m 2m 2m 3m 7m 30m 0.49m 1m 2m	1.60 - 2.69 2.16 - 5.01 3.60 - 290.80 5.83 - ∞ F/3.9 0.48 - 0.51 0.92 - 1.09 1.69 - 2.47 2.33 - 4.25 4.12 - 24.55 7.38 - ∞	1,57 - 2.80 2,10 - 5.42 3,42 - ∞ 5,36 - ∞ 6,40 - ∞ F/4 0,48 - 0,51 0,92 - 1,10 1,68 + 2,49 2,31 - 4,31 4,06 - 26,98 7,19 - ∞ 9,23 - ∞ F/4,4 0,48 - 0,50 0,96 - 1,05 1,81 - 2,24 2,58 - 3,59 5,02 - 11,66 11,00 - ∞ 16,69 - ∞ F/5 0,48 - 0,50 0,97 - 1,03	1.44 - 3.35 1.88 - 8.08 2.85 - ∞ 4.06 - ∞ 4.02 - ∞ 5.54 - ∞ 5.54 - ∞ 5.54 - ∞ 6.66 - ∞ F/5.6 1.77 - 2.31 2.49 - 3.79 4.67 - 14.20 9.42 - ∞ 13.29 - ∞	1.30 - 4.79 1.62 - 32.60 2.29 - ∞ 2.99 - ∞ 3.28 - ∞ F/8 0.46 - 0.53 0.86 - 1.21 1.45 - 3.31 1.89 - 7.83 2.88 - ∞ 4.71 - ∞ F/8 0.48 - 0.51 0.92 - 1.10 1.68 - 2.48 2.32 - 4.29 4.09 - 25.63 7.30 - ∞ 9.41 - ∞	1.15 - 10.63 1.40 - ∞ 1.84 - ∞ 2.26 - ∞ F/11 0.45 - 0.54 0.81 - 1.32 1.32 - 4.44 1.67 - 20.78 2.38 - ∞ 3.47 - ∞ F/11 0.47 - 0.51 0.90 - 1.14 1.59 - 2.73 2.14 - 5.12 3.55 - ∞ 5.71 - ∞ 6.91 - ∞	0.97 · ∞ 1.14 · ∞ 1.14 · ∞ 1.62 · ∞ 1.70 · ∞ F/16 0.44 · 0.57 0.75 · 1.57 1.15 · 10.62 1.40 · ∞ 1.85 · ∞ 2.27 · ∞ 2.42 · ∞ F/16 0.46 · 0.53 0.86 · 1.21 1.46 · 3.28 1.90 · 7.63 2.91 · ∞ 4.20 · ∞ 4.20 · ∞	0.83 · ∞ 0.94 · ∞ 1.10 · ∞ 1.23 · ∞ 1.27 · ∞ F/22 0.42 · 0.60 0.69 · 2.02 1.17 · ∞ 1.17 · ∞ 1.17 · ∞ 1.17 · ∞ 1.17 · ∞ 1.17 · ∞ 1.27 · ∞ 1.31 · ∞ 1.31 · ∞ 1.31 · ∞ 1.32 · ∞ 1.33 · √ 1.33 · √ 1.33 · √ 1.33 · √ 1.33 · √ 1.34 · √ 1.35 · ∞ 1.36 · √ 1.37 · ∞ 1.38 · √ 1.39 · √ 1.30 · √ 1.30 · √ 1.31 · √ 1.32 · √ 1.33 · √ 1.33 · √ 1.34 · √ 1.35 · √ 1.36 · √ 1.37 · √ 1.37 · √ 1.38 · √ 1.39 · √ 1.30 · √ 1.3	0.67 - ∞ 0.74 - ∞ 0.83 - ∞ 0.89 - ∞ 0.91 - ∞ F/32 0.40 - 0.68 0.61 - 4.12 0.83 - ∞ 1.10 - ∞ 1.27 - ∞ 1.27 - ∞ 0.44 - 0.57 0.75 - 1.56 1.16 - 10.00 1.41 - ∞ 1.41 - ∞ 1.41 - ∞ 1.41 - ∞ 1.41 - ∞ 1.41 - ∞
omm	3m 7m 30m	2.16 - 5.01 3.60 - 290.80 5.83 - ∞ 7.08 - ∞ F/3.9 0.48 - 0.51 0.92 - 1.09 1.69 - 2.47 2.33 - 4.25 4.12 - 24.55 7.38 - ∞	2.10 - 5.42 3.42 - ∞ 5.36 - ∞ 6.40 - ∞ F/4 0.48 - 0.51 0.92 - 1.10 1.68 - 2.49 2.31 - 4.31 4.06 - 26.98 7.19 - ∞ F/4.4 0.48 - 0.50 0.96 - 1.05 1.81 - 2.24 2.58 - 3.59 5.02 - 11.66 11.00 - ∞ 16.69 - ∞ F/5 0.48 - 0.50 0.97 - 1.03	1.88 - 8.08 2.85 - ∞ 4.06 - ∞ 4.02 - ∞ 4.02 - ∞ 4.02 - ∞ 4.02 - ∞ 4.03 - ∞ 4.02 - ∞ 4.03 - ∞ 4.04 - 0.51 0.89 - 1.14 1.58 - 2.76 2.12 - 5.25 3.49 - ∞ 5.54 - ∞ F/5.6 0.48 - 0.50 0.94 - 1.06 1.77 - 2.31 2.49 - 3.79 4.67 - 14.20 9.42 - ∞ 13.29 - ∞ 13.29 - ∞ F/5.6	1.62 - 32.60 2.29 - ∞ 2.99 - ∞ 3.28 - ∞ F/8 0.46 - 0.53 0.86 - 1.21 1.45 - 3.31 1.89 - 7.83 2.88 - ∞ 4.13 - ∞ 4.71 - ∞ F/8 0.48 - 0.51 0.92 - 1.10 1.68 - 2.48 2.32 - 4.29 4.09 - 25.63 7.30 - ∞ 9.41 - ∞	1.40 · ∞ 1.84 · ∞ 2.26 · ∞ 2.42 · ∞ 2.41 · ∞ 2.42 · ∞ 2.41 · 0.51 0.81 · 1.32 1.32 · 4.44 1.67 · 20.78 2.38 · ∞ 3.47 · ∞ 3.47 · ∞ 3.47 · ∞ 3.41 · 0.51 0.90 · 1.14 1.59 · 2.73 2.14 · 5.12 3.55 · ∞ 5.71 · ∞ 6.91 · ∞ 6.91 · ∞	1.14 · ∞ 1.62 · ∞ 1.70 · ∞ F/16 0.44 · 0.57 0.75 · 1.57 1.15 · 10.62 1.40 · ∞ 2.27 · ∞ 2.42 · ∞ F/16 0.46 · 0.53 0.86 · 1.21 1.46 · 3.28 1.90 · 7.63 2.91 · ∞ 4.20 · ∞	0.94 · ∞ 1.10 · ∞ 1.23 · ∞ 1.27 · ∞ 1.27 · ∞ 1.27 · ∞ 1.27 · ∞ 1.27 · ∞ 1.00 · ∞ 1.17 · ∞ 1.71 · ∞ 1.71 · ∞ 1.71 · ∞ 1.80 · ∞ F/22 0.45 · 0.54 0.81 · 1.32 1.33 · 4.37 1.68 · 18.94 2.40 · ∞ 3.20 ·	0,74 - ∞ 0,83 - ∞ 0,89 - ∞ 0,91 - ∞ 0,91 - ∞ 0,91 - ∞ 0,94 - ∞ 1,10 - ∞ 1,22 - ∞ 1,27 - ∞ 1,27 - ∞ 1,27 - ∞ 1,41 - ∞
omm omm omm omm omm omm omm omm	7m 30m 0.49m 1m 2m 3m 7m 30m 0.49m 1m 2m 3m 7m 30m 0.49m 1m 2m 3m 7m 30m 1m 2m 1m 2m 1m 1m 2m 1m 2m 1m 2m 1m 2m 3m 7m 30m	3.60 - 290.80 5.83 - ∞ 7.08 - ∞ F/3.9 0.48 - 0.51 0.92 - 1.09 1.69 - 2.47 2.33 - 4.25 4.12 - 24.55 7.38 - ∞	3.42 - \(\infty \) 5.36 - \(\infty \) 6.40 - \(\infty \) 6.48 - 0.51 0.92 - 1.10 1.68 - 2.49 2.31 - 4.31 4.06 - 26.98 7.19 - \(\infty \) 7.10 - \(\infty \)	2,25 - ∞ 4,05 - ∞ 4,62 - ∞ 4,62 - ∞ 1,62 - ∞ 1,56 - 0,47 - 0,51 0,89 - 1,14 1,58 - 2,76 2,12 - 5,25 3,49 - ∞ 5,54 - ∞ 1,56 - ∞ 1,77 - 2,31 2,49 - 3,79 4,67 - 14,20 9,42 - ∞ 13,29 - ∞ 15,56 - ∞	2.29 · ∞ 2.99 · ∞ 3.28 · ∞ F/8 0.46 · 0.53 0.86 · 1.21 1.45 · 3.31 1.89 · 7.83 2.88 · ∞ 4.13 · ∞ 4.71 · ∞ F/8 0.48 · 0.51 0.92 · 1.10 1.68 · 2.48 2.32 · 4.29 4.09 · 25.63 7.30 · ∞ 9.41 · ∞	1.84 · ∞ 2.26 · ∞ 2.42 · ∞ F/11 0.45 · 0.54 0.81 · 1.32 1.32 · 444 1.67 · 20.78 2.38 · ∞ 3.47 · ∞ F/11 0.47 · 0.51 0.90 · 1.14 1.59 · 2.73 2.14 · 5.12 3.55 · ∞ 5.71 · ∞ 6.91 · ∞	1.41 · ∞ 1.62 · ∞ 1.70 · ∞ F/16 0.44 · 0.57 0.75 · 1.57 1.15 · 10.62 1.40 · ∞ 1.85 · ∞ 2.27 · ∞ 2.42 · ∞ F/16 0.46 · 0.53 0.86 · 1.21 1.46 · 3.28 1.90 · 7.63 2.91 · ∞ 4.20 · ∞	1.10 · ∞ 1.23 · ∞ 1.27 · ∞ 1.27 · ∞ 1.27 · ∞ 1.27 · ∞ 1.27 · ∞ 1.69 · .000 1.17 · ∞ 1.71 · ∞ 1.71 · ∞ 1.71 · ∞ 1.71 · ∞ 1.71 · ∞ 1.72 · ∞ 1.33 · 4.37 1.68 · 1.32 1.33 · 4.37 1.68 · 1.894 2.40 · ∞ 3.20 · ∞	0.83 - ∞ 0.89 - ∞ 0.91 - ∞ F/32 0.40 - 0.68 0.61 - 4.12 0.83 - ∞ 0.94 - ∞ 1.10 - ∞ 1.23 - ∞ 1.27 - ∞ 0.75 - 1.56 1.16 - 10.00 1.41 - ∞ 1.41 - ∞ 1.41 - ∞ 1.41 - ∞
olmm	30m	5.83 - ∞ 7.08 - ∞ F/3.9 0.48 - 0.51 0.92 - 1.09 1.69 - 2.47 2.33 - 4.25 4.12 - 24.55 7.38 - ∞	5.36 - ∞ 6.40 - ∞ F/4 0.48 - 0.51 0.92 - 1.10 1.68 - 2.49 2.31 - 4.31 4.06 - 26.98 7.19 - ∞ 9.23 - ∞ F/4.4 0.48 - 0.50 0.96 - 1.05 1.81 - 2.24 2.58 - 3.59 5.02 - 11.66 11.00 - ∞ 16.69 - ∞ F/5 0.48 - 0.50 0.97 - 1.03	4.06 - ∞ 4.02 - ∞ 175.6 0.47 - 0.51 0.89 - 1.14 1.58 - 2.76 2.12 - 5.25 3.49 - ∞ 5.54 - ∞ 6.66 - ∞ 175.6 0.94 - 1.06 0.94 - 1.06 0.94 - 1.06 1.77 - 2.31 2.49 - 3.79 4.67 - 14.20 9.42 - ∞ 13.29 - ∞ 13.29 - ∞	2.99 · ∞ 3.28 · ∞ F/8 0.46 · 0.53 0.86 · 1.21 1.45 · 3.31 1.89 · 7.83 2.88 · ∞ 4.13 · ∞ 4.71 · ∞ F/8 0.48 · 0.51 0.92 · 1.10 1.68 · 2.48 2.32 · 4.29 4.09 · 2.563 7.30 · ∞ 9.41 · ∞	2.26 · ∞ 2.42 · ∞ F/11 0.45 · 0.54 0.81 · 1.32 1.32 · 4.44 1.67 · 20.78 2.38 · ∞ 3.47 · ∞ 3.47 · ∞ F/11 0.47 · 0.51 0.90 · 1.14 1.59 · 2.73 2.14 · 5.12 3.55 · ∞ 5.71 · ∞ 6.91 · ∞	1.62 - ∞ 1.70 - ∞ 1.70 - ∞ 1.71 - ∞ 1.71 - ∞ 1.75 - 1.57 1.15 - 10.62 1.40 - ∞ 1.85 - ∞ 2.27 - ∞ 2.42 - ∞ 1.40 - ∞ 1.46 - 0.53 0.86 - 1.21 1.46 - 3.28 1.90 - 7.63 2.91 - ∞ 4.20 - ∞ 4.20 - ∞	1.23 · ∞ 1.27 · ∞ F/22 0.42 · 0.60 0.69 · 2.02 1.00 · ∞ 1.17 · ∞ 1.47 · ∞ 1.71 · ∞ 1.80 · ∞ F/22 0.45 · 0.54 0.81 · 1.32 1.33 · 4.37 1.68 · 18.94 2.40 · ∞ 3.20 · ∞	0.89 - ∞ 0.91 - ∞ F/32 0.40 - 0.68 - 0.61 - 4.12 0.83 - ∞ 0.94 - ∞ 1.10 - ∞ 1.27 - ∞ F/32 0.44 - 0.57 0.75 - 1.56 1.16 - 10.00 1.41 - ∞
mm ———————————————————————————————————	0.49m 1 m 2 m 3 m 7 m 30m ∞ 0.49m 1 m 2 m 3 m 7 m 30 m ∞ 0.49m 1 m 2 m 3 m 7 m 30 m ∞ 1 m 2 m 3 m 7 m 8 m 8 m 7 m 8 m 8 m 8 m 8 m 8 m 8 m 8 m 8 m 8 m 8	7.08 - ∞ F/3.9 0.48 - 0.51 0.92 - 1.09 1.69 - 2.47 2.33 - 4.25 4.12 - 24.55 7.38 - ∞	6.40 - ∞ F/4 0.48 - 0.51 0.92 - 1.10 1.68 - 2.49 2.31 - 4.31 4.06 - 26.98 7.19 - ∞ F/4.4 0.48 - 0.50 0.96 - 1.05 1.81 - 2.24 2.58 - 3.59 5.02 - 11.66 11.00 - ∞ 16.69 - ∞ F/5 0.48 - 0.50 0.97 - 1.03	4.62 - ∞ F/5.6 0.47 - 0.51 0.89 - 1.14 1.58 - 2.76 2.12 - 5.25 3.49 - ∞ 5.54 - ∞ 6.66 - ∞ F/5.6 0.48 - 0.50 0.94 - 1.06 1.77 - 2.31 2.49 - 3.79 4.67 - 14.20 9.42 - ∞ 13.29 - ∞ 13.29 - ∞	3.28 · ∞ F/8 0.46 · 0.53 0.86 · 1.21 1.45 · 3.31 1.89 · 7.83 2.88 · ∞ 4.13 · ∞ 4.71 · ∞ F/8 0.48 · 0.51 0.92 · 1.10 1.68 · 2.48 2.32 · 4.29 4.09 · 25.63 7.30 · ∞ 9.41 · ∞	2.42 · ∞ F/11 0.45 · 0.54 0.81 · 1.32 1.32 · 4.44 1.67 · 20.78 2.38 · ∞ 3.15 · ∞ 3.47 · ∞ F/11 0.47 · 0.51 0.90 · 1.14 1.59 · 2.73 2.14 · 5.12 3.55 · ∞ 5.71 · ∞ 6.91 · ∞	1.70 · ∞ F/16 0.44 · 0.57 0.75 · 1.57 1.15 · 10.62 1.40 · ∞ 1.85 · ∞ 2.27 · ∞ 2.42 · ∞ F/16 0.46 · 0.53 0.86 · 1.21 1.46 · 3.28 1.90 · 7.63 2.91 · ∞ 4.20 · ∞	1.27 · ∞ F/22 0.42 · 0.60 0.69 · 2.02 1.00 · ∞ 1.17 · ∞ 1.71 · ∞ 1.71 · ∞ 1.80 · ∞ F/22 0.45 · 0.54 0.81 · 1.32 1.33 · 4.37 1.68 · 18.94 2.40 · ∞ 3.20	0.91 · ∞ F/32 0.40 - 0.68 0.61 · 4.12 0.83 · ∞ 0.94 · ∞ 1.10 · ∞ 1.23 · ∞ 1.27 · ∞ F/32 0.44 · 0.57 0.75 · 1.56 1.16 - 10.00 1.41 · ∞
olmm	0.49m 1m 2m 3m 7m 30m ∞ 0.49m 11m 2m 3m 7m 30m ∞ 0.49m 11m 2m 3m 7m 10m 3m 7m 10m 3m 7m 10m 3m 7m 3m	F/3.9 0.48 - 0.51 0.92 - 1.09 1.69 - 2.47 2.33 - 4.25 4.12 - 24.55 7.38 - ∞	F/4 0.48 - 0.51 0.92 - 1.10 1.68 - 2.49 2.31 - 4.31 4.06 - 26.98 7.19 - ∞ 9.23 - ∞ F/4.4 0.48 - 0.50 0.96 - 1.05 1.81 - 2.24 2.58 - 3.59 5.02 - 11.66 11.00 - ∞ 16.69 - ∞ F/5 0.48 - 0.50 0.97 - 1.03	F/5.6 0.47 - 0.51 0.89 - 1.14 1.58 - 2.76 2.12 - 5.25 3.49 - ∞ 6.66 - ∞ F/5.6 0.48 - 0.50 0.94 - 1.06 1.77 - 2.31 2.49 - 3.79 4.67 - 14.20 9.42 - ∞ 13.29 - ∞ F/5.6	F/8 0.46 - 0.53 0.86 - 1.21 1.45 - 3.31 1.89 - 7.83 2.88 - ∞ 4.71 - ∞ F/8 0.48 - 0.51 0.92 - 1.10 1.68 - 2.48 2.32 - 4.29 4.09 - 25.63 7.30 - ∞ 9.41 - ∞	F/11 0.45 · 0.54 0.81 · 1.32 1.32 · 4.44 1.67 · 20.78 2.38 · ∞ 3.47 · ∞ 5.71 0.47 · 0.51 0.90 · 1.14 1.59 · 2.73 2.14 · 5.12 3.55 · ∞ 5.71 · ∞ 6.91 · ∞	F/16 0.44 - 0.57 0.75 - 1.57 1.15 - 10.62 1.40 - ∞ 1.85 - ∞ 2.27 - ∞ 2.42 - ∞ F/16 0.46 - 0.53 0.86 - 1.21 1.46 - 3.28 1.90 - 7.63 2.91 - ∞ 4.20 - ∞	F/22 0.42 - 0.60 0.69 - 2.02 1.00 - ∞ 1.17 - ∞ 1.71 - ∞ 1.80 - ∞ F/22 0.45 - 0.54 0.81 - 1.32 1.33 - 4.37 1.63 - 18.94 2.40 - ∞ 3.20 - ∞	F/32 0.40 - 0.68 0.61 - 4.12 0.83 - ∞ 0.94 - ∞ 1.10 - ∞ 1.23 - ∞ F/32 0.44 - 0.57 0.75 - 1.56 1.16 - 10.00 1.41 - ∞ 1.87 - ∞
olmm	1m 2m 2m 3m 7m 30m ∞ 0.49m 1m 2m 3m 7m 30m ∞ 1m 2m 3m 7m 1m 2m 3m 7m 1m 2m	0.48 - 0.51 0.92 - 1.09 1.69 - 2.47 2.33 - 4.25 4.12 - 24.55 7.38 - ∞	0.48 - 0.51 0.92 - 1.10 1.68 - 2.49 2.31 - 4.31 4.06 - 26.98 7.19 - ∞ 9.23 - ∞ F/4.4 0.48 - 0.50 0.96 - 1.05 1.81 - 2.24 2.58 - 3.59 5.02 - 11.66 11.00 - ∞ 16.69 - ∞ F/5 0.48 - 0.50 0.97 - 1.03	0.47 - 0.51 0.89 - 1.14 1.58 - 2.76 2.12 - 5.25 3.49 - ∞ 5.54 - ∞ 6.66 - ∞ F/5.6 0.48 - 0.50 0.94 - 1.06 1.77 - 2.31 2.49 - 3.79 4.67 - 14.20 9.42 - ∞ 13.29 - ∞ 13.29 - ∞	0.46 - 0.53 0.86 - 1.21 1.45 - 3.31 1.89 - 7.83 2.88 - ∞ 4.13 - ∞ 4.71 - ∞ F/8 0.48 - 0.51 0.92 - 1.10 1.68 - 2.48 2.32 - 4.29 4.09 - 25.63 7.30 - ∞ 9.41 - ∞	0.45 - 0.54 0.81 - 1.32 1.32 - 4.44 1.67 - 20.78 2.38 · ∞ 3.15 · ∞ 3.47 · ∞ F/11 0.47 - 0.51 0.90 - 1.14 1.59 - 2.73 2.14 - 5.12 3.55 · ∞ 5.71 · ∞ 6.91 · ∞	0.44 · 0.57 0.75 · 1.57 1.15 · 10.62 1.40 · ∞ 1.85 · ∞ 2.27 · ∞ 2.42 · ∞ F/16 0.46 · 0.53 0.86 · 1.21 1.46 · 3.28 1.90 · 7.63 2.91 · ∞ 4.20 · ∞	0.42 - 0.60 0.69 - 2.02 1.00 - ∞ 1.17 - ∞ 1.71 - ∞ 1.71 - ∞ 1.80 - ∞ F/22 0.45 - 0.54 0.81 - 1.32 1.33 - 4.37 1.68 - 18.94 2.40 - ∞ 3.20 - ∞	0.40 - 0.68 0.61 - 4.12 0.83 · ∞ 0.94 · ∞ 1.10 · ∞ 1.27 · ∞ F/32 0.44 · 0.57 0.75 - 1.56 1.16 · 10.0(1.41 · ∞ 1.87 · ∞
olmm	1m 2m 2m 3m 7m 30m ∞ 0.49m 1m 2m 3m 7m 30m ∞ 1m 2m 3m 7m 1m 2m 3m 7m 1m 2m	0.92 - 1.09 1.69 - 2.47 2.33 - 4.25 4.12 - 24.55 7.38 - ∞	0.92 - 1.10 1.68 - 2.49 2.31 - 4.31 4.06 - 26.98 7.19 - ∞ 9.23 - ∞ F/4.4 0.48 - 0.50 0.96 - 1.05 1.81 - 2.24 2.58 - 3.59 5.02 - 11.66 11.00 - ∞ 16.69 - ∞ F/5 0.48 - 0.50 0.97 - 1.03	0.89 ± 1.14 1.58 ± 2.76 2.12 ± 5.25 3.49 ± ∞ 5.54 ± ∞ 6.66 ± ∞ F/5.6 0.48 ± 0.50 0.94 ± 1.06 1.77 ± 2.31 2.49 ± 3.79 4.67 ± 1.4.20 9.42 ± ∞ 13.29 ± ∞	0.86 - 1.21 1.45 - 3.31 1.89 - 7.83 2.88 - ∞ 4.71 - ∞ F/8 0.48 - 0.51 0.92 - 1.10 1.68 - 2.48 2.32 - 4.29 4.09 - 25.63 7.30 - ∞ 9.41 - ∞	0.81 · 1.32 1.32 · 4.44 1.67 · 20.78 2.38 · ∞ 3.47 · ∞ 3.47 · ∞ F/11 0.47 · 0.51 0.90 · 1.14 1.59 · 2.73 2.14 · 5.12 3.55 · ∞ 5.71 · ∞ 6.91 · ∞	0.75 - 1.57 1.15 - 10.62 1.40 - ∞ 1.85 - ∞ 2.27 - ∞ 2.42 - ∞ F/16 0.46 - 0.53 0.86 - 1.21 1.46 - 3.28 1.90 - 7.63 2.91 - ∞ 4.20 - ∞	0.69 · 2.02 1.00 · ∞ 1.17 · ∞ 1.47 · ∞ 1.71 · ∞ 1.80 · ∞ F/22 0.45 · 0.54 0.81 · 1.32 1.33 · 4.37 1.68 · 18.94 2.40 · ∞ 3.20 · ∞	0.61 - 4.12 0.83 - ∞ 0.94 - ∞ 1.10 - ∞ 1.27 - ∞ F/32 0.44 - 0.57 0.75 - 1.56 1.16 - 10.0(1.41 - ∞ 1.87 - ∞
olmm	2m 3m 7m 30m ∞ 0.49m 1m 2m 3m 7m 30m ∞	1.69 - 2.47 2.33 - 4.25 4.12 - 24.55 7.38 - ∞	1.68 - 2.49 2.31 - 4.31 4.06 - 26.98 7.19 - ∞ 9.23 - ∞ F/4.4 0.48 - 0.50 0.96 - 1.05 1.81 - 2.24 2.58 - 3.59 5.02 - 11.66 11.00 - ∞ 16.69 - ∞ F/5 0.48 - 0.50 0.97 - 1.03	1.58 - 2.76 2.12 - 5.25 3.49 - ∞ 5.54 - ∞ F/5.6 - ∞ F/5.6 0.48 - 0.50 0.94 - 1.06 1.77 - 2.31 2.49 - 3.79 4.67 - 14.20 9.42 - ∞ 13.29 - ∞ F/5.6	1.45 · 3.31 1.89 · 7.83 2.88 · ∞ 4.13 · ∞ 4.71 · ∞ F/8 0.48 · 0.51 0.92 · 1.10 1.68 · 2.48 2.32 · 4.29 4.09 · 25.63 7.30 · ∞ 9.41 · ∞	1.32 · 4.44 1.67 · 20.78 2.38 · ∞ 3.15 · ∞ 3.47 · ∞ F/11 0.47 · 0.51 0.90 · 1.14 1.59 · 2.73 2.14 · 5.12 3.55 · ∞ 5.71 · ∞ 6.91 · ∞	1.15 - 10.62 1.40 - ∞ 1.85 - ∞ 2.27 - ∞ 2.42 - ∞ F/16 0.46 - 0.53 0.86 - 1.21 1.46 - 3.28 1.90 - 7.63 2.91 - ∞ 4.20 - ∞	1.00 · ∞ 1.17 · ∞ 1.47 · ∞ 1.71 · ∞ 1.80 · ∞ F/22 0.45 · 0.54 0.81 · 1.32 1.33 · 4.37 1.68 · 18.94 2.40 · ∞ 3.20 · ∞	0.83 - ∞ 0.94 - ∞ 1.10 - ∞ 1.23 - ∞ 1.27 - ∞ F/32 0.44 - 0.57 0.75 - 1.56 1.16 - 10.00 1.41 - ∞ 1.87 - ∞
mm ———————————————————————————————————	3m 7m 30m 00 0.49m 1m 2m 3m 7m 30m 00 0.49m 1m	2.33 - 4.25 4.12 - 24.55 7.38 - ∞	2.31 - 4.31 4.06 - 26.98 7.19 - ∞ 9.23 - ∞ F/4.4 0.48 - 0.50 0.96 - 1.05 1.81 - 2.24 2.58 - 3.59 5.02 - 11.66 11.00 - ∞ 16.69 - ∞ F/5 0.48 - 0.50 0.97 - 1.03	2.12 - 5.25 3.49 - ∞ 5.54 - ∞ 6.66 - ∞ F/5.6 0.48 - 0.50 0.94 - 1.06 1.77 - 2.31 2.49 - 3.79 4.67 - 14.20 9.42 - ∞ 13.29 - ∞ F/5.6	1.89 · 7.83 2.88 · ∞ 4.13 · ∞ 4.71 · ∞ F/8 0.48 · 0.51 0.92 · 1.10 1.68 · 2.48 2.32 · 4.29 4.09 · 25.63 7.30 · ∞ 9.41 · ∞	1.67 · 20.78 2.38 · ∞ 3.15 · ∞ 3.47 · ∞ F/11 0.47 · 0.51 0.90 · 1.14 1.59 · 2.73 2.14 · 5.12 3.55 · ∞ 5.71 · ∞ 6.91 · ∞	1.40 · ∞ 1.85 · ∞ 2.27 · ∞ 2.42 · ∞ F/16 0.46 · 0.53 0.86 · 1.21 1.46 · 3.28 1.90 · 7.63 2.91 · ∞ 4.20 · ∞	1.17 · ∞ 1.47 · ∞ 1.71 · ∞ 1.80 · ∞ F/22 0.45 · 0.54 0.81 · 1.32 1.33 · 4.37 1.68 · 18.94 2.40 · ∞ 3.20 · ∞	0.94 - \infty 1.10 - \infty 1.23 - \infty 1.27 - \infty F/32 0.44 - 0.57 0.75 - 1.56 1.16 - 10.00 1.41 - \infty
omm	30m	7.38 - ∞	7.19 - ∞ 9.23 - ∞ F/4.4 0.48 - 0.50 0.96 - 1.05 1.81 - 2.24 2.58 - 3.59 5.02 - 11.66 11.00 - ∞ 16.69 - ∞ F/5 0.48 - 0.50 0.97 - 1.03	5.54 - ∞ 6.66 - ∞ F/5.6 0.48 - 0.50 0.94 - 1.06 1.77 - 2.31 2.49 - 3.79 4.67 - 14.20 9.42 - ∞ 13.29 - ∞ F/5.6	2.88 · ∞ 4.71 · ∞ 4.71 · ∞ F/8 0.48 · 0.51 0.92 · 1.10 1.68 · 2.48 2.32 · 4.29 4.09 · 25.63 7.30 · ∞ 9.41 · ∞	3.15 · ∞ 3.47 · ∞ F/11 0.47 · 0.51 0.90 · 1.14 1.59 · 2.73 2.14 · 5.12 3.55 · ∞ 5.71 · ∞ 6.91 · ∞	2.27 - ∞ 2.42 - ∞ F/16 0.46 - 0.53 0.86 - 1.21 1.46 - 3.28 1.90 - 7.63 2.91 - ∞ 4.20 - ∞	1.71 - ∞ 1.80 - ∞ F/22 0.45 - 0.54 0.81 - 1.32 1.33 - 4.37 1.68 - 18.94 2.40 - ∞ 3.20 - ∞	1.23 - ∞ 1.27 - ∞ F/32 0.44 - 0.57 0.75 - 1.56 1.16 - 10.00 1.41 - ∞ 1.87 - ∞
John Maria Mania Maria M	0.49m 1m 2m 3m 7m 30m ∞ 0.49m 1m		9.23 - ∞ F/4.4 0.48 - 0.50 0.96 - 1.05 1.81 - 2.24 2.58 - 3.59 5.02 - 11.66 11.00 - ∞ 16.69 - ∞ F/5 0.48 - 0.50 0.97 - 1.03	6.66 - ∞ F/5.6 0.48 - 0.50 0.94 - 1.06 1.77 - 2.31 2.49 - 3.79 4.67 - 14.20 9.42 - ∞ F/5.6	4.71 - ∞ F/8 0.48 - 0.51 0.92 - 1.10 1.68 - 2.48 2.32 - 4.29 4.09 - 25.63 7.30 - ∞ 9.41 - ∞	3.47 - ∞ F/11 0.47 - 0.51 0.90 - 1.14 1.59 - 2.73 2.14 - 5.12 3.55 - ∞ 5.71 - ∞ 6.91 - ∞	2.42 - ∞ F/16 0.46 - 0.53 0.86 - 1.21 1.46 - 3.28 1.90 - 7.63 2.91 - ∞ 4.20 - ∞	1.80 - ∞ F/22 0.45 - 0.54 0.81 - 1.32 1.33 - 4.37 1.68 - 18.94 2.40 - ∞ 3.20 - ∞	1.27 - ∞ F/32 0.44 - 0.57 0.75 - 1.56 1.16 - 10.00 1.41 - ∞ 1.87 - ∞
John Maria Mania Maria M	0.49m 1m 2m 3m 7m 30m ∞ 0.49m 1m 2m	9.55 - ∞	F/4.4 0.48 - 0.50 0.96 - 1.05 1.81 - 2.24 2.58 - 3.59 5.02 - 11.66 11.00 - ∞ 16.69 - ∞ F/5 0.48 - 0.50 0.97 - 1.03	F/5.6 0.48 - 0.50 0.94 - 1.06 1.77 - 2.31 2.49 - 3.79 4.67 - 14.20 9.42 - ∞ 13.29 - ∞ F/5.6	F/8 0.48 - 0.51 0.92 - 1.10 1.68 - 2.48 2.32 - 4.29 4.09 - 25.63 7.30 - ∞ 9.41 - ∞	F/11 0.47 - 0.51 0.90 - 1.14 1.59 - 2.73 2.14 - 5.12 3.55 - ∞ 5.71 - ∞ 6.91 - ∞	F/16 0.46 - 0.53 0.86 - 1.21 1.46 - 3.28 1.90 - 7.63 2.91 - ∞ 4.20 - ∞	F/22 0.45 - 0.54 0.81 - 1.32 1.33 - 4.37 1.68 - 18.94 2.40 - ∞ 3.20 - ∞	F/32 0.44 - 0.57 0.75 - 1.56 1.16 - 10.00 1.41 - ∞ 1.87 - ∞
00mm	1m 2m 3m 7m 30m ∞		0.48 - 0.50 0.96 - 1.05 1.81 - 2.24 2.58 - 3.59 5.02 - 11.66 11.00 - ∞ 16.69 - ∞ F/5 0.48 - 0.50 0.97 - 1.03	0.48 - 0.50 0.94 - 1.06 1.77 - 2.31 2.49 - 3.79 4.67 - 14.20 9.42 - ∞ 13.29 - ∞ F/5.6	0.48 - 0.51 0.92 - 1.10 1.68 - 2.48 2.32 - 4.29 4.09 - 25.63 7.30 - ∞ 9.41 - ∞	0.47 - 0.51 0.90 - 1.14 1.59 - 2.73 2.14 - 5.12 3.55 - ∞ 5.71 - ∞ 6.91 - ∞	0.46 - 0.53 0.86 - 1.21 1.46 - 3.28 1.90 - 7.63 2.91 - ∞ 4.20 - ∞	0.45 - 0.54 0.81 - 1.32 1.33 - 4.37 1.68 - 18.94 2.40 - ∞ 3.20 - ∞	0.44 - 0.57 0.75 - 1.56 1.16 - 10.00 1.41 - ∞ 1.87 - ∞
John Maria Mania Maria M	1m 2m 3m 7m 30m ∞		0.96 - 1.05 1.81 - 2.24 2.58 - 3.59 5.02 - 11.66 11.00 - ∞ 16.69 - ∞ F/5 0.48 - 0.50 0.97 - 1.03	0.94 - 1.06 1.77 - 2.31 2.49 - 3.79 4.67 - 14.20 9.42 - ∞ 13.29 - ∞ F/5.6	0.92 - 1.10 1.68 - 2.48 2.32 - 4.29 4.09 - 25.63 7.30 - ∞ 9.41 - ∞	0.90 - 1.14 1.59 - 2.73 2.14 - 5.12 3.55 - ∞ 5.71 - ∞ 6.91 - ∞	0.86 - 1.21 1.46 - 3.28 1.90 - 7.63 2.91 - ∞ 4.20 - ∞	0.81 - 1.32 1.33 - 4.37 1.68 - 18.94 2.40 - ∞ 3.20 - ∞	0.75 - 1.56 1.16 - 10.00 1.41 - ∞ 1.87 - ∞
omm	2m 3m 7m 30m ∞ 0.49m 1m 2m		1.81 - 2.24 2.58 - 3.59 5.02 - 11.66 11.00 - \infty 16.69 - \infty F/5 0.48 - 0.50 0.97 - 1.03	1.77 - 2.31 2.49 - 3.79 4.67 - 14.20 9.42 - ∞ 13.29 - ∞ F/5.6	1.68 - 2.48 2.32 - 4.29 4.09 - 25.63 7.30 - ∞ 9.41 - ∞	1.59 - 2.73 2.14 - 5.12 3.55 - ∞ 5.71 - ∞ 6.91 - ∞	1.46 - 3.28 1.90 - 7.63 2.91 - ∞ 4.20 - ∞	1.33 - 4.37 1.68 - 18.94 2.40 - ∞ 3.20 - ∞	1.16 - 10.00 1.41 - ∞ 1.87 - ∞
Omm	3m 7m 30m ∞ 0.49m 1m 2m		2.58 - 3.59 5.02 - 11.66 11.00 - ∞ 16.69 - ∞ F/5 0.48 - 0.50 0.97 - 1.03	2.49 - 3.79 4.67 - 14.20 9.42 - ∞ 13.29 - ∞ F/5.6	2.32 - 4.29 4.09 - 25.63 7.30 - ∞ 9.41 - ∞	2.14 - 5.12 3.55 - ∞ 5.71 - ∞ 6.91 - ∞	1.90 - 7.63 2.91 - ∞ 4.20 - ∞	1.68 - 18.94 2.40 - ∞ 3.20 - ∞	1.41 - ∞ 1.87 - ∞
John Maria Mania Maria M	7m 30m ∞ 0.49m 1m 2m		5.02 - 11.66 11.00 - ∞ 16.69 - ∞ F/5 0.48 - 0.50 0.97 - 1.03	4.67 - 14.20 9.42 - ∞ 13.29 - ∞ F/5.6	4.09 - 25.63 7.30 - ∞ 9.41 - ∞	3.55 - ∞ 5.71 - ∞ 6.91 - ∞	2.91 - ∞ 4.20 - ∞	2.40 - ∞ 3.20 - ∞	1.87 - ∞
0mm	30m ∞ 0.49m 1m 2m		11.00 - ∞ 16.69 - ∞ F/5 0.48 - 0.50 0.97 - 1.03	9.42 - ∞ 13.29 - ∞ F/5.6	7.30 - ∞ 9.41 - ∞	5.71 - ∞ 6.91 - ∞	4.20 - ∞	3.20 - ∞	
0mm	0.49m 1m 2m		F/5 0.48 - 0.50 0.97 - 1.03	F/5.6		6.91 - ∞	4.80 - 00		
10mm	1m 2m		0.48 - 0.50 0.97 - 1.03		F/8			3.53 - ∞	2.47 - ∞
90mm	1m 2m		0.97 - 1.03	0.48 - 0.50		F/11	F/16	F/22	F/32
10mm	2m				0.48 - 0.50	0.48 - 0.51	0.47 - 0.51	0.46 - 0.52	0.45 - 0.54
0mm				0.97 - 1.03	0.96 - 1.05	0.94 - 1.07	0.92 - 1.10	0.89 - 1.14	0.85 - 1.23
0mm	3111		1.88 - 2.13 2.74 - 3.32	1.87 - 2.15 2.71 - 3.36	1.82 - 2.22 2.60 - 3.55	1.76 - 2.32 2.48 - 3.81	1.67 - 2.50 2.30 - 4.34	1.58 - 2.76 2.12 - 5.23	1.44 - 3.36 1.88 - 8.00
95mm	7m		5.70 - 9.09	5.57 - 9.44	5.12 - 11.12	2.48 - 3.81 4.66 - 14.29	4.05 - 27.43	2.12 - 5.23	2.87 - ∞
15mm	30m		15.03 - ∞	14.15 - ∞	11.55 - ∞	9.39 - ∞	7.18 - ∞	5.60 - ∞	4.12 - ∞
35mm	00111		28.26 - ∞	25.28 - ∞	18.00 - ∞	13.25 - ∞	9.21 - ∞	6.76 - ∞	4.70 - ∞
35mm			F/5.5	F/5.6	F/8	F/11	F/16	F/22	F/32
35mm	0.49m		0.49 - 0.50	0.49 - 0.50	0.48 - 0.50	0.48 - 0.50	0.48 - 0.50	0.47 - 0.51	0.47 - 0.52
35mm	1m		0.98 - 1.02	0.98 - 1.02	0.98 - 1.02	0.97 - 1.03	0.96 - 1.05	0.94 - 1.07	0.92 - 1.10
35mm	2m		1.93 - 2.07	1.93 - 2.07	1.91 - 2.11	1.87 - 2.15	1.82 - 2.22	1.76 - 2.32	1.67 - 2.51
	3m		2.85 - 3.17	2.85 - 3.17	2.79 - 3.25	2.72 - 3.35	2.60 - 3.55	2.48 - 3.81	2.30 - 4.34
	7m 30m		6.22 - 8.01 19.40 - 66.43	6.21 - 8.03 19.33 - 67.20	5.92 - 8.56 16.78 - 143.80	5.60 - 9.35 14.41 - ∞	5.14 - 11.04 11.66 - ∞	4.67 - 14.12 9.50 - ∞	4.07 - 26.46 7.26 - ∞
	30111		49.32 - ∞	48.90 - ∞	35.29 - ∞	26.19 - ∞	18.33 - ∞	13.49 - ∞	9.38 - ∞
			43.02 - 00	F/5.9	F/8	F/11	F/16	F/22	F/32
	0.49m			0.49 - 0.49	0.49 - 0.50	0.48 - 0.50	0.48 - 0.50	0.48 - 0.50	0.47 - 0.51
	1m			0.99 - 1.01	0.99 - 1.01	0.98 - 1.02	0.97 - 1.03	0.96 - 1.04	0.95 - 1.06
	2m			1.96 - 2.04	1.94 - 2.06	1.92 - 2.08	1.89 - 2.12	1.85 - 2.17	1.79 - 2.26
0mm	3m			2.91 - 3.10	2.88 - 3.14	2.83 - 3.19	2.76 - 3.29	2.68 - 3.41	2.56 - 3.64
0mm	7m			6.51 - 7.57	6.36 - 7.79	6.14 - 8.14	5.82 - 8.79	5.47 - 9.72	4.98 - 11.8
0mm	30m ∞			22.72 - 44.17 78.93 - ∞	20.91 - 53.13 60.70 - ∞	18.78 - 74.77 45.67 - ∞	16.06 - 233.30 32.33 - ∞	13.68 - ∞ 23.95 - ∞	10.97 - ∞
)0mm				F/6.3	F/8	F/11	F/16	F/22	F/32
00mm	0.49m			0.49 - 0.49	0.49 - 0.49	0.49 - 0.50	0.48 - 0.50	0.48 - 0.50	0.48 - 0.51
0mm	1m			0.99 - 1.01	0.99 - 1.01	0.98 - 1.02	0.98 - 1.03	0.97 - 1.03	0.95 - 1.05
0mm	2m			1.98 - 2.02	1.97 - 2.03	1.96 - 2.04	1.94 - 2.06	1.92 - 2.09	1.89 - 2.13
	3m			2.95 - 3.05	2.94 - 3.07	2.91 - 3.09	2.87 - 3.14	2.83 - 3.19	2.76 - 3.29
	7m			6.74 - 7.28	6.67 - 7.37	6.55 - 7.51	6.37 - 7.77	6.16 - 8.10	5.84 - 8.73
			-	25.84 - 35.76	24.88 - 37.77	23.39 - 41.84	21.26 - 50.98	19.16 - 69.11	16.46 - 169.3
	30m			136.77 - ∞	113.83 - ∞	88.27 - ∞	64.23 - ∞	48.41 - ∞	34.33 - ∞
				F/6.4 0.49 - 0.49	F/8 0.49 - 0.49	F/11 0.49 - 0.50	F/16 0.48 - 0.50	F/22 0.48 - 0.50	F/32 0.48 - 0.50
	30m ∞		<u> </u>	0.49 - 0.49	0.49 - 0.49	0.49 - 0.50	0.48 - 0.50	0.46 - 0.50	0.46 - 0.50
	30m ∞ 0.49m			1.98 - 2.02	1.97 - 2.03	1.96 - 2.04	1.94 - 2.06	1.92 - 2.08	1.89 - 2.12
0mm	30m ∞ 0.49m 1m			2.97 - 3.03	2.96 - 3.04	2.95 - 3.05	2.93 - 3.08	2.90 - 3.11	2.86 - 3.16
	30m ∞ 0.49m	I .		6.86 - 7.15	6.82 - 7.19	6.76 - 7.26	6.65 - 7.39	6.53 - 7.55	6.33 - 7.82
	30m ∞ 0.49m 1m 2m			27.77 - 32.62	27.25 - 33.36 193.63 - ∞	26.35 - 34.83 157.45 - ∞	24.97 - 37.57	23.49 - 41.50 93.42 - ∞	21.38 - 50.26

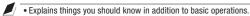
Tel: +81-48-684-9339 Fax: +81-48-684-9349

ENGLISH

Thank you for purchasing the Tamron lens as the latest addition to your photographic equipment. Before using your new lens, please read the contents of this Owner's Manual thoroughly to familiarize yourself with your lens and the proper techniques for creating the highest quality images possible. With proper handling and care, your Tamron lens will give you many years of photographing beautiful and exciting pictures.



Explains precautions that help to prevent problems.



NOMENCLATURE (Refer to Fig. 11, if not specified)

- 1 Lens hood 2 Hood attaching alignment mark
- 3 Hood attaching indicator
- 4 Filter ring
- 5 Hood attaching bayonet ring
- 6 Distance index
- 7 Distance scale
- ® Focusing ring
- 9 Zooming ring
- 10 Focal length scale 11) Zoom index mark
- 12 Zoom lock switch (Figs. 3 & 4)
- ① Lens mount/Lens mount contacts
- (4) AF-MF switch (Fig. 5) & (6)
- 15 Lens attachment mark
- 16 VC (Vibration Compensation) switch

SPECIFICATIONS

01 = 011 10/1110110		
	A20	
Focal Length	28-300 mm	
Maximum Aperture	F/3.5-6.3	
Angle of View	75°23′ - 8°15′	
Lens Construction	13/18	
Minimum Focusing Distance	0.49 m (19.3'')	
Maximum Magnification Ratio	1:3 (at 300mm)	
Filter Size Ø	67 mm	
Length	99 mm (3.9 '')	
Diameter Ø	78.1 mm (3.1'')	
Weight	555 g (19.6 oz)	
Lens Hood	DA20	



 Features and cosmetic designs of lenses listed in this owner's manual may be revised without notice.

ATTACHING AND REMOVING THE LENS

■ How to mount the lens

Remove the rear cap of the lens. Align the Lens attachment mark (5) on the lens barrel with its counterpart on the camera mount and insert the lens.

In case of Nikon mount, rotate the lens counter-clockwise until it clicks into the locking position. In case of Canon mount, rotate the lens clockwise until it clicks into the locking position.

■ How to detach the lens

Press the lens release button on the camera down.

In case of Nikon mount, rotate the lens clockwise until it clicks into the locking position. In case of Canon mount, rotate the lens counter-clockwise until it clicks into the locking position.



• For further details, please read the instruction manual of your camera.

FOCUSING (Autofocus) (Ref. Figs. 1, 2 & 5)

Switch the AF/MF switch (4) on the lens to AF. (Fig. [5]). In case of Nikon camera with the focus mode selector dial, set the focus mode to "S" or "C", and then set the AF/MF switch on the lens side 4 to "AF." Press the shutter button lightly while viewing through the camera's viewfinder. The lens focuses automatically. An in-focus mark will light when lens focuses on the main subject sharply. Press the shutter button further to photograph



- When set on AF mode, interfering with focusing ring ® may cause serious damage to the lens mechanism.
- ullet The distance scale ${\mathbb T}$ is marked for guidance purposes. The actual focal point may slightly differ from the distance marked on the focal length index.
- For further details, please read the instruction manual of your camera.

FOCUSING (Manual Focus) (Ref. Figs. 1, 2 & 6)

Switch the AF/MF switch (4) on the lens to MF. (Fig. 6). In case of Nikon camera with the focus mode selector dial, set the focus mode to "M", and then set the AF/MF switch on the lens side 4 to "MF." Focus manually rotating the focusing ring 8 while viewing through the camera's viewfinder. The main subject in the viewfinder will be sharp when the lens is focused correctly.



- Even in the MF mode, when turning focusing ring ® while pressing the shutter button halfway, the focus aid function lamp lights up when the picture is in focus
- At infinity, make sure the image in the viewfinder appears sharp. The infinity position is made with certain allowances to insure proper focus under a variety of conditions.
- For further details, please read the instruction manual of your camera

VC MECHANISM (Ref. Fig. 11, 7 & 8)

VC (Vibration Compensation) is a mechanism which reduces the image blur caused by hand-held shooting. When using the VC, pictures can be taken at shutter speeds up to a maximum 4 stops slower than the speed when the VC is not used.

*Based on the company's standard measurement. Also, the correction of image blur differs depending on the conditions during picture taking and the person using the camera.

■ How to use VC mechanism

VC can be used in AF or MF mode.

- 1) Set the VC 16 switch on.
 - *When VC is not used, set the switch off.
- 2) Press the shutter button halfway to verify the effect of the VC.

When the shutter button is pressed down halfway, it takes about 1 second for the VC to provide a stable image.

With the VC mechanism, there are occasions when the image in the viewfinder blurs after the shutter button is pressed down halfway.

■ The VC can be effective for hand-held shots under the following conditions.

- · Dimly lit locations
- · Scenes where flash photography is forbidden
- Situations where your footing is uncertain
- Taking continuous shots of a moving subjects

■ The VC may not be able to give full effect in the following cases:

- · When a photograph is taken from a fast movimg vehicle
- Shooting during the excessive movement of the camera
- Turn the VC switch OFF when taking pictures with the bulb setting or during long exposures. If the VC switch is ON, the VC mechanism may introduce errors
- * Please referr to the "Caution when using A20 for Canon and Nikon" on enclosed separate sheet for the cautions for each mount.



- With the VC mechanism, there are occasions that the image in the viewfinder blurs right after the shutter button is pressed down halfway, but this is not a malfunction.
- When the VC is ON, the number of images recordable is reduced due to the power used from the camera
- · When the VC is ON, immediately after the shutter button is pushed halfway down and approximately 2 seconds after a finger releases the shutter button, the camera will "click". This sound is the VC's locking mechanism activating, not a malfunction.
- Turn the VC swtich OFF when using tripod.
- After releasing the shutter button, the VC will continue to operate for about 2 seconds until the locking mechanism activates.



- When the lens is removed from the camera while VC is activating, the lens may make clicking sound when the lens is subjected to a jolt. This is not a malfunction. Re-attach the lens to the camera and turn the power ON. The sound should stop.
- The VC activates while the "release" button is pushed halfway down. (It is activated 2 seconds after the shutter button is released)
- . VC can be used in AF or MF mode

ZOOMING (Ref. Fig. 1 & 2)

Rotate zooming ring 9 of the lens while viewing through the camera's viewfinder and compose your image at the chosen focal length.

ZOOM LOCK SWITCH (Ref. Figs. 1, 3 & 4)

Zoom lock switch mechanism prevents lens barrels from extending toward long focal length by their own weight while hanging from shoulders. Activate the switch at 28mm setting to stop the lens barrels from rotating and extending

■ How to activate the zoom lock switch mechanism

- 1) Locking: Set the lens to the 28mm position. Move the switch ② toward the camera, until the index lines align with each other. The lens barrel is now locked in position and does not rotate or extend by its own weight.
- 2) Releasing: Push the switch away from your camera. The lens barrel is now free to rotate and extend for zooming.



- The zoom lock switch ② cannot be activated unless the lens is set to the 28mm position. Do not force the lock switch or try to rotate the lens barrel while locked.
- . The lens can be used at 28mm setting for picture-taking even when locked by the switch.
- . The zoom lock mechanism is made to prevent the lens barrel from extending while carried around on shoulder. The lens may change its focal length during a long exposure if the lens is used in a low or high angle position.

LENS APERTURE AND AE MODE

Please follow the instruction manual of your camera

LENS HOOD (Ref. Figs. 1, 9 to 11)

A bayonet-type lens hood is provided as standard equipment. We recommend shooting with the hood attached whenever possible as the lens hood eliminates stray light, which is harmful to the picture. However, please be aware of the precautions stated in the next section when your camera is equipped with a built-in flash.

■ Attaching the Lens Hood (Ref. Figs. 9 & 10)

Align Hood attaching alignment mark ② on the hood with the corresponding index mark ⑤ or the top of the index line of the distance scale on the lens. Press the hood lightly onto the hood attaching bayonet ring (Fig. 9) and then rotate it clockwise to secure (Fig. 9). The lens hood will be secure when the mark "TAMRON O" is at the top (Fig. 10). When attaching the lens hood, hold the focus and zoom control rings so that they are not rotated unintentionally.



• Pay particular attention to align the hood attaching indexes when using zoom lenses including wide-angle (e.i. 35mm or wider) settings. Improper attachment of a hood on a wide-angle zoom lens may cause large shadowed areas in your pictures.

■ Stowing lens hood on the lens (Ref. Fig. 111)

- 1) Reverse the lens hood. Point the lens toward the opening, then align the hood attaching index on the lens with the (TAMRON \bigcirc) alignment on the hood \Im .
- 2) Turn the hood clockwise until the alignment mark (•) is at the top to set it. (Fig. 11)

PRECAUTIONS IN SHOOTING

- The optical design for Di takes into consideration the various features of digital single reflex cameras. However, due to the configuration of the digital single reflex cameras, even when the autofocus accuracy is within specifications, the focal point may be a little forward or behind the optimum point when shooting with auto focus under some conditions
- The Tamron lenses described here employ an internal focusing (IF) system. Because of the characteristics of this optical design, the angles of view at distances other than infinity are wider than that of the lenses applying an ordinary focusing system.
- When the built-in flash on the camera is used, adverse photographic phenomena such as corner illumination fall-off or vignetting at the bottom part of the image may be observed, especially in wide angle ranges. This is due to the inherent limitation of the coverage of the built-in flash, and/or the relative position of the flash to the edge of the lens barrel which causes shadows on the image. It is strongly recommended to use a suitable separate flash unit provided by the camera manufacturer for all flash photography. For further details, please read the "built-in flash" article on the instruction manual of your camera.
- · When using the lens in the telephoto focal range, please be careful of camera shake. To reduce image blur, turn the VC (Vibration Compensation) switch on. To reduce image blur without using the VC function, follow the steps below. To avoid camera shake on digital cameras, use higher ISO setting and for film cameras, use higher ISO film to obtain higher shutter speeds. Using a tripod or monopod is also effective.

When hand-holding the camera to take pictures, stand still opening your legs slightly apart, hold your elbows in firmly against your chest, and hold the camera firmly against your face. If possible, lean against something to steady yourself or place the camera on something to secure the hold. Especially when hand-holding your camera. you will be steadier if you hold your breath while you press the shutter button gently

- · When set on AF mode, interfering with focusing ring may cause serious damage to the lens mechanism.
- Certain camera models may indicate the maximum and minimum aperture values of the lens in approximate numbers. This is inherent to the design of the camera and not an indication of an error.
- Please be aware that there is no infrared index line on any models listed in this owner's manual, and therefore, practically, no black-and- white infrared film can be used with
- When using a special filter such as a PL filter, use low profile filters. The thick rim of a normal filter may cause vignetting.

TO ENSURE LONG-TERM SATISFACTION

- Avoid touching the glass element surface. Use a photographic lens cloth or blower to remove dust from the lens element surface. When not using the lens, always place a lens cap on it for protection.
- Use a lens cleaning tissue or lint cloth with a drop of cleaning solution to remove fingerprints or dirt on the glass lens surface with a rotary motion from the center to the edge.
- Use a silicon cloth to clean your lens barrel only.
- Mildew is an enemy of your lens. Clean the lens after shooting near water or in any humid place. Store your lens in a clean, cool and dry place. When storing the lens in an lens case, store it with commercially available drying agent such as silicagel, and change the agent occasionally. If you find mildew on your lens, consult an authorized repair shop or nearby photographic store.
- Do not touch the lens-camera interface contacts since dust, dirt and/or stains may cause a contact failure between the lens and camera.
- When using your equipment [camera(s) and lens(es)] in an environment where the temperature changes from one extreme to the other, make sure to put your equipment temporarily in a case or a plastic bag for a length of time in order for the equipment to go through a gradual temperature shift. This will reduce potential equipment trouble.